Microsoft Dynamics 365: Finance and Operations Apps Developer

Microsoft MB-500

Version Demo

Total Demo Questions: 15

Total Premium Questions: 213

Buy Premium PDF

https://dumpsboss.com support@dumpsboss.com

dumpsboss.com

Topic Break Down

Торіс	No. of Questions
Topic 1, New Update	71
Topic 2, Case Study 1	4
Topic 3, Case Study 2	2
Topic 4, Case Study 3	2
Topic 5, Case Study 4	3
Topic 6, Case Study 5	4
Topic 7, Mixed Questions	127
Total	213



QUESTION NO: 1

You are developing a model extension for Dynamics 365 Finance that extends objects from the Application Foundation package.

You need to create and configure a new model for the extension.

Which two actions should you perform? Each correct answer presents part of the solution.

NOTE: Each correct selection is worth one point.

- A. Create an extension class that references the Application Foundation.
- B. Assign the model to the USR layer.
- C. Reference the Application Foundation package when creating the extension model.
- D. Create a new model that builds into its own separate assembly.
- **E.** Create a new model that is part of an existing package.

ANSWER: A D

Explanation:

A: You must create a class.

D: Extension lets you extend existing artifacts in a new model.

A model that contains only extension customizations can be compiled into its own assembly and be deployed in its own package.

Reference:

https://docs.microsoft.com/en-us/dynamics365/fin-ops-core/dev-itpro/extensibility/class-extensions https://docs.microsoft.com/en-us/dynamics365/fin-ops-core/dev-itpro/dev-tools/model-split

QUESTION NO: 2

A company uses Dynamics 365 Finance. You are customizing elements for the extended data types (EDTs) shown in the following table.

EDT name	Comment	
CalendarID	root EDT	
CalendarName	root EDT	
BasicCalendarID	derives from CalendarID	

You have a Table named WorkCalendar. The table has a column named BasicCalendarID that uses the BasicCalendariD EDT. You need to increase the length of the column by using an extension.

Solution: Create a derived EDT for BasicCalendarID.

Does the solution meet the goal?

A. Yes

B. No

ANSWER: B

QUESTION NO: 3

D18912E1457D5D1DDCBD40AB3BF70D5D

You are a Dynamics 365 Finance and Operations developer.

You need to deploy a new report in a development environment.

From which two locations can you deploy the report? Each correct answer presents a complete solution.

NOTE: Each correct selection is worth one point.

- A. Package deployment
- B. Build project
- C. Application Explorer
- D. Solution Explorer
- E. Build Models options

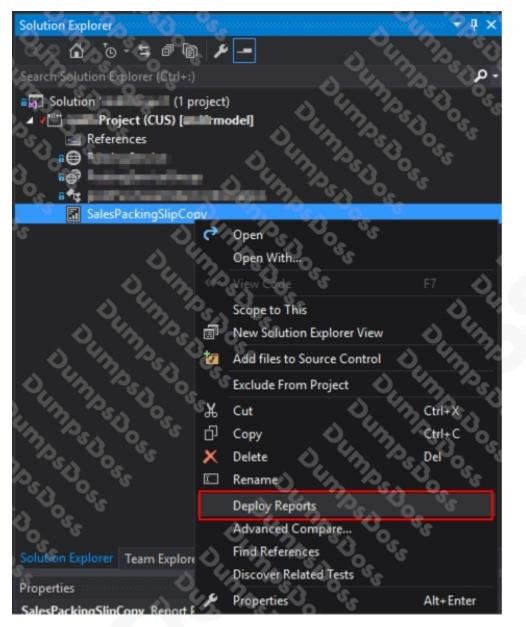
ANSWER: A D

Explanation:

A: An AOT package is a deployment and compilation unit of one or more models that can be applied to an environment. It includes model metadata, binaries, reports and other associated resources.

D:

DUMPSBOSS



Reference:

https://docs.microsoft.com/en-us/dynamics365/fin-ops-core/dev-itpro/deployment/create-apply-deployable-package

QUESTION NO: 4

You are training a new Dynamics 365 Finance developer.

You need to explain the relationships between models, packages, and projects to the new hire.

Which three design concepts should you explain? Each correct answer presents a complete solution.

NOTE: Each correct selection is worth one point.

A. A project can contain elements from multiple models.

B. A model is a group or collection of elements that constitute a distributable software solution.

C. A Visual Studio project can belong to more than one model.

D. A model is a design time concept.

E. A package is a deployment unit that may contain one or more models.

ANSWER: B D E

Explanation:

B: A model is a group of elements, such as metadata and source files, that typically constitute a distributable software solution and includes customizations of an existing solution.

D: A model is a design-time concept, for example a warehouse management model or a project accounting model.

E: A package is a deployment and compilation unit of one or more models.

Reference:

https://docs.microsoft.com/en-us/dynamics365/fin-ops-core/dev-itpro/dev-tools/models

QUESTION NO: 5 - (HOTSPOT)

HOTSPOT

You have a Dynamics 365 Finance and Operations environment.

You have the following code: (Line numbers are included for reference only.)

```
01 class SalesPriceDiscount
02
    {
03
04
      public void calculatePric
05
      ł
06
07
      3
08
      public static AmountCur getDiscount (Percent markup
09
10
11
12
   }
13
   [ExtensionOf(classStr(SalesPriceDiscount))]
14 final class SalesPriceDiscountMy Extension
15
   {
16
      public void calculatePrice ()
17
      1
18
19
        next calculatePrice(
20
21
         3
22 }
```

For each of the following statements, select Yes if the statement is true. Otherwise, select No.

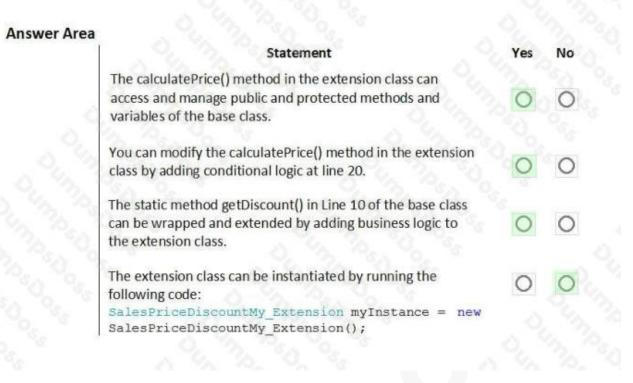
NOTE: Each correct selection is worth one point.

Hot Area:

Answer Area

0	0
	~
0	0
0	0
0	0
	0

ANSWER:



Explanation:

Box 1: Yes

Class extension - Method wrapping and Chain of Command.

The functionality for class extension, or class augmentation, has been improved. You can now wrap logic around methods that are defined in the base class that you're augmenting. You can extend the logic of public and protected methods without having to use event handlers. When you wrap a method, you can also access public and protected methods, and variables of the base class. In this way, you can start transactions and easily manage state variables that are associated with your class.

Box 2: Yes

In the following example, the wrapper around doSomething and the required use of the next keyword create a Chain of Command (CoC) for the method. CoC is a design pattern where a request is handled by a series of receivers. The pattern supports loose coupling of the sender and the receivers

```
[ExtensionOf(classStr(BusinessLogic1))]
```

```
final class BusinessLogic1_Extension
```

```
{
```

```
str doSomething(int arg)
```

```
{
```

```
// Part 1
```

```
var s = next doSomething(arg + 4);
```

// Part 2 return s;

} }

Box 3: Yes

Instance and static methods can be wrapped by extension classes. If a static method is the target that will be wrapped, the method in the extension must be qualified by using the static keyword.

Box 4: No

Wrapper methods must always call next.

Note: Wrapper methods in an extension class must always call next, so that the next method in the chain and, finally, the original implementation are always called. This restriction helps guarantee that every method in the chain contributes to the result.

In the current implementation of this restriction, the call to next must be in the first-level statements in the method body.

Here are some important rules:

- Calls to next can't be done conditionally inside an if statement.
- Calls to next can't be done in while, do-while, or for loop statements.
- A next statement can't be preceded by a return statement.

• Because logical expressions are optimized, calls to next can't occur in logical expressions. At runtime, the execution of the complete expression isn't guaranteed.

Reference: https://docs.microsoft.com/en-us/dynamics365/fin-ops-core/dev-itpro/extensibility/method-wrapping-coc

QUESTION NO: 6

You are a Dynamics 365 Finance developer. You have a virtual machine that includes Visual Studio.

You need to display the elements by model.

What should you do?

- A. Select Model management from the menu and then select View all package dependences.
- **B.** Right-click the Application Object Tree (AOT) node in Application Explorer and select Model View.
- C. Select Metadata Search from the Dynamics 365 menu.
- D. Select Model Management from the menu and then select Refresh Models.

ANSWER: B

Explanation:

- 1. In Microsoft Visual Studio, on the Dynamics 365 menu, click Model Management > Refresh Models.
- 2. Open Application Explorer by clicking View > Application Explorer.

- 3. Right-click the AOT root node, and then click Model view.
- A list of installed models is displayed.

Reference: https://docs.microsoft.com/en-us/dynamics365/fin-ops-core/dev-itpro/dev-tools/manage-runtime-packages

QUESTION NO: 7

Note: This question is part of a series of questions that present the same scenario. Each question in the series contains a unique solution that might meet the stated goals. Some question sets might have more than one correct solution, while others might not have a correct solution.

After you answer a question in this section, you will NOT be able to return to it. As a result, these questions will not appear in the review screen.

You create a new form in a project.

You need to display tabs in a vertical alignment.

Solution: Apply the Details Master pattern.

Does the solution meet the goal?

A. Yes

B. No

ANSWER: A

Explanation:

Reference: https://docs.microsoft.com/en-us/dynamics365/fin-ops-core/dev-itpro/user-interface/details-master-form-pattern

QUESTION NO: 8

Note: This question is part of a series of questions that present the same scenario. Each question in the series contains a unique solution that might meet the stated goals. Some question sets might have more than one correct solution, while others might not have a correct solution.

After you answer a question in this section, you will NOT be able to return to it. As a result, these questions will not appear in the review screen.

You are adding a new field to the SalesTable form.

You must use an extension to add a status field onto the form.

You need to create the extension in the Application Object Tree (AOT) and add the extension to the demoExtensions model.

Solution: Navigate to the user interface forms section for the SalesTable form and create a customization.

Does the solution meet the goal?

A. Yes

B. No

ANSWER: B

Explanation:

Instead navigate to the user interface forms section for the SalesTable form and create an extension.

Note: In Dynamics 365 Finance and Operations, the new fields will need to be added via a table extension. Create the extensions on the SalesTable.

Reference:

https://stoneridgesoftware.com/how-to-extend-sales-order-update-functionality-to-custom-fields-in-d365-finance-and-operations/

QUESTION NO: 9

You are a Dynamics 365 Finance developer.

You must extend the validateWrite method of the SalesLine table by using Chain of Command. The value of a variable named SalesPrice must be greater than or equal to zero when adding new lines.

You need to create an extension class.

Which two code segments can you use? Each correct answer presents a complete solution.

NOTE: Each correct selection is worth one point.

```
A. [ExtensionOf(tablestr(SalesLine))]
public class SalesLine_Extension
{
    boolean validateWrite(boolean _skipCreditLimitCheck)
    {
        boolean ret;
        ret = next validateWrite(_skipCreditLimitCheck);
        if (ret && this.SalesPrice < 0)
        {
            ret = false;
        }
        return ret;
     }
    }
}</pre>
```

DUMPSBOSS

```
Β.
  [ExtensionOf(tableStr(SalesLine))]
  final class SalesLine Extension
   ł
    boolean validateWrite(boolean _skipCreditLimitCheck =
    {
      boolean ret;
      ret = next validateWrite( skipCreditLimitCheck);
      if (ret && this.SalesPrice < 0)
        ret = false;
      return ret;
C. [ExtensionOf(tableStr(SalesLine))]
  final class SalesLine Extension
  {
    boolean validateWrite(boolean _skipCreditLimitCheck)
       boolean ret;
       ret = next validateWrite( skipCreditLimitCheck);
       if (ret && this.SalesPrice < 0)
        ret = false;
       return ret;
```

```
D.
  [ExtensionOf(tableStr(SalesLine))]
  final class SalesLine Extension
  {
     boolean validateWrite(boolean _skipCreditLimitCheck)
       boolean ret;
          ret = next validateWrite(_skipCreditLimitCheck);
        atch
         ret = false;
       if (ret && this.SalesPrice
                                   <
                                     0)
         ret =
               false
```

A. Option A

B. Option B

C. Option C

D. Option D

ANSWER: A D

Explanation:

Incorrect Answers:

B: Can't use = false in the 4th line.

C: Second line must be start final class, public class

Reference:

https://docs.microsoft.com/en-us/dynamics365/fin-ops-core/dev-itpro/data-entities/validations-defaults-unmapped-fields https://docs.microsoft.com/en-us/dynamics365/fin-ops-core/dev-itpro/extensibility/method-wrapping-coc

QUESTION NO: 10 - (DRAG DROP)

You create a Power Apps app to display customer feedback.

You need to submit and display customer feedback for each sales order.

In which order should you perform the actions? To answer, move all actions from the list of actions to the answer area and arrange them in the correct order.

Actions	Answer are			
Navigate to the Sales order form.				
Personalize the page.			(\land)	
Configure and embed the app.	$\overline{\mathbf{O}}$		õ	
Refresh the browser.	•		\odot	
ANSWER:				
Actions	Answer area	1967 - 1967 - 1967 - 1967 - 1967 - 1967 - 1967 - 1967 - 1967 - 1967 - 1967 - 1967 - 1967 - 1967 - 1967 - 1967 -		
Navigate to the Sales order form.		Navigate to the Sales order form.	V SALIDA V	
Personalize the page.		Personalize the page.	6 1 0	
Configure and embed the app.	Q '	Configure and embed the app.	IVI C	
Refresh the browser.		0. 7	0	
		Refresh the browser.		
Explanation:				
Actions		Answer area		
		1 Navigate to the Sales order for	rm.	
	\odot	2 Personalize the page.		\odot
	X	3 Configure and embed the app.	1 1 4 M	ğ
	O	4 Refresh the browser.	1 C 3. 9	\odot
			0 3 Ca	0.5

QUESTION NO: 11 - (DRAG DROP)

DRAG DROP

A company plans to deploy Dynamics 365 Unified Operations.

You need to recommend deployment options for the company.

What should you recommend? To answer, drag the appropriate deployment options to the correct application requirement. Each deployment option may be used once, more than once, or not at all. You may need to drag the split bar between panes or scroll to view content.

NOTE: Each correct selection is worth one point.

Select and Place:



ANSWER:

oyment types	Requirement	Deployment type
cloud only	Export data to your own data warehouse.	cloud or on-premises
on-premises only	Configure SharePoint integration.	cloud only
oud or on-premises	Implement Lifecycle services features.	cloud or on-premises
S. Com Pas	Safe or load Task Recorder recordings from a BPM library.	cloud only

Explanation:

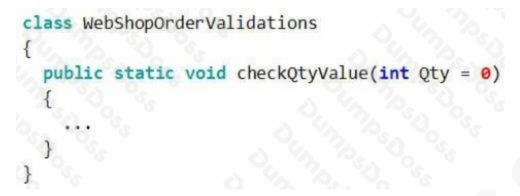
Reference: https://docs.microsoft.com/en-us/dynamics365/fin-ops-core/fin-ops/get-started/cloud-prem-comparison

QUESTION NO: 12 - (HOTSPOT)

HOTSPOT

You are the Dynamics 365 Finance Developer.

You have the following class definition:



You need to create an extension class and wrap the method by using Chain of Command (CoC), if the value of the Qty variable is less than 5, the code must cause an exception.

How should you complete the code segment? To answer, select the appropriate options in the answer area.

NOTE: Each correct selection is worth one point.

Hot Area:

Answer Area

[ExtensionOf(classStr(WebShopOrderValidations))]

final class WebShopOrdVal_Extension final class WebShopOrderValidations_MyExtension static class WebShopOrderValidationsMy_Extension class WebShopOrderValidations_Extension

public static void checkQtyValue(int Qty) public void checkQtyValue(int Qty) public static int checkQtyValue(int Qty) public static void checkQtyValue(int Qty = 0)

```
next checkQtyValue(Qty);
```

```
if (Qty < 5)
```

throw error("Quantity cannot be smaller than 5");

¥

ANSWER:

Answer Area

[ExtensionOf(classStr(WebShopOrderValidations))]

final class WebShopOrdVal_Extension final class WebShopOrderValidations_MyExtension static class WebShopOrderValidationsMy_Extension class WebShopOrderValidations_Extension

public static void checkQtyValue(int Qty) public void checkQtyValue(int Qty) public static int checkQtyValue(int Qty) public static void checkQtyValue(int Qty = 0)

```
next checkQtyValue(Qty);
```

```
if (Qty < 5)
```

throw error("Quantity cannot be smaller than 5");

v

Explanation:

Box 1: final class WebShopOrderVal_Extension

Box 2: public static void checkQtyValue(int Qty)

Incorrect Answers: Public void ...

If a static method is the target that will be wrapped, the method in the extension must be qualified by using the static keyword.

Int Qty=0

The method signature in the wrapper method must not include the default value of the parameter. Public int

Reference: https://docs.microsoft.com/en-us/dynamics365/fin-ops-core/dev-itpro/extensibility/method-wrapping-coc

QUESTION NO: 13

DUMPSBOSS

A company uses Dynamics 365 Finance.

Two processes attempt to update the same customer record at the same time. One of the updates fails.

You need to resolve the issue by overriding the table concurrency model.

Which Select statement should you use?

- A. select firstonly optimisticLock custTable where custTable.AccountNum -- "©eoeei'j
- B. select firstonly forupdate CustTable where CustTable.AccountNum '000001*;
- C. select firstonly pessimisticlock custTable where CustTable. AccountNum -- '000001*;
- D. select firstonly firstFest custTable where custTable.AccountNum -- '000001';

ANSWER: C

QUESTION NO: 14

You are a Dynamics 365 Finance developer.

You need to create an extension class.

Which action should you perform?

- **A.** Decorate the class with the ExtensionOf attribute.
- B. Add the class buffer as the first parameter.
- C. Mark the class as public.
- D. Mark the class as private.

ANSWER: A

Explanation:

Reference:

https://docs.microsoft.com/en-us/dynamics365/fin-ops-core/dev-itpro/extensibility/class-extensions

QUESTION NO: 15

An error message displays when a user tries to save an outgoing electronic reporting document. You need to ensure that the document format supports electronic reporting. Which three formats can you use? Each correct answer presents a complete solution NOTE: Each correct selection is worth one point.

A. OPENXML

B. XML

C. JSON



D. Microsoft Excel workbook

E. Microsoft Word document

ANSWER: B C E

DumpsBoss - Pass Your Next Certification Exam Fast! dumpsboss.com